1 of 1

Urb 100mg D8/D9 Blue Watermelon

Sample ID: SA-240619-42595 Batch: 061024BW

Type: Finished Product - Ingestible

Matrix: Edible - Gummy Unit Mass (g): 3.83057

Received: 06/19/2024 Completed: 06/21/2024 Client Lifted Made 5511 95th Ave Kenosha, WI 53144 USA



Summary

Test Cannabinoids **Date Tested** 06/21/2024

Status Tested

0.233 % Total Δ9-THC

1.91% Δ8-ΤΗС

2.58 % Total Cannabinoids

Not Tested

Moisture Content

Not Tested

Foreign Matter

Yes

Internal Standard Normalization

Cannabinoids by HPLC-PDA and GC-MS/MS

Analyte	LOD (%)	LOQ (%)	Result (%)	Result (mg/unit)
CBC	0.00095	0.00284	ND ND	ND ND
CBCA	0.00181	0.00543	ND	ND
CBCV	0.0006	0.0018	ND	ND
CBD	0.00081	0.00242	<loq< td=""><td><loq< td=""></loq<></td></loq<>	<loq< td=""></loq<>
CBDA	0.00043	0.0013	ND	ND
CBDV	0.00061	0.00182	ND	ND
CBDVA	0.00021	0.00063	ND	ND
CBG	0.00057	0.00172	ND	ND
CBGA	0.00049	0.00147	ND	ND
CBL	0.00112	0.00335	0.00370	0.142
CBLA	0.00124	0.00371	ND	ND
CBN	0.00056	0.00169	0.0154	0.590
CBNA	0.0006	0.00181	ND	ND
CBT	0.0018	0.0054	<loq< td=""><td><loq< td=""></loq<></td></loq<>	<loq< td=""></loq<>
Δ4,8-iso-THC	0.0067	0.02	0.312	12.0
Δ8-iso-THC	0.0067	0.02	0.0549	2.10
Δ8-ΤΗС	0.00104	0.00312	1.91	73.2
Δ8-THCV	0.0067	0.02	0.0478	1.83
Δ9-ΤΗС	0.00076	0.00227	0.233	8.94
Δ9-ΤΗCΑ	0.00084	0.00251	ND	ND
Δ9-THCV	0.00069	0.00206	0.00220	0.0843
Δ9-THCVA	0.00062	0.00186	ND	ND
exo-THC	0.0067	0.02	<loq< td=""><td><loq< td=""></loq<></td></loq<>	<loq< td=""></loq<>
Total Δ9-THC			0.233	8.94
Total			2.58	98.8


ND = Not Detected; NT = Not Tested; LOD = Limit of Detection; LOQ = Limit of Quantitation; RL = Reporting Limit; \(\Delta = Delta; \) Total \(\Delta \) O-THC = \(\Delta \)-THC + \(\Delta \)-THC; Total \(\Delta \) TOTAL (BD = CBDA * 0.877 + \(\Delta \).

Generated By: Alex Morris Quality Manager Date: 06/21/2024

Tested By: Nicholas Howard Scientist Date: 06/21/2024











Certificate of Analysis

QA SAMPLE - INFORMATIONAL ONLY

1 of 3

ICAL ID: 20240612-030 Sample: CA240612-005-007 Urb 100mg D8/D9 Blue Watermelon Strain: Urb 100mg D8/D9 Blue Watermelon Category: Ingestible Type: Other

Lic. # 5511 95th Ave, Kenosha, WI, 53144 Kenosha, WI 53144

Lic.#

Batch#: 061024BW Batch Size Collected: Total Batch Size: Collected: 06/18/2024; Received: 06/18/2024 Completed: 06/18/2024

Moisture NT Water Activity NT	Δ9-THC NT		CBD NT	Total Cannabinoids NT	Sum of Cannabinoids NT	Total Terpenes NT
Summary	SOP Used	Date Tested				

Batch **Pass** RS-PREP-001 06/13/2024 **Residual Solvents Pass** MICRO-PREP-001 Microbials 06/14/2024 06/13/2024 Pass PESTMYCO-LC-PREP-001 Pass Mycotoxins Heavy Metals HM-PREP-001 PESTMYCO-LC-PREP-001/ **Pass** Pesticides 06/13/2024 Pass PEST-GC-PREP-001





Scan to see results

Cannabinoid Profile

 Analyte
 LOQ (mg/g)
 LOD (mg/g)
 % mg/g
 Analyte
 LOQ (mg/g)
 LOD (mg/g)
 % mg/g

Total THC=THCa * 0.877 + d9-THC + d8-THC; Total CBD = CBDa * 0.877 + CBD. Total Cannabinoids=(Acidic Cannabinoids)*0.877+Non-acidic Cannabinoids; Sum of Cannabinoids=Acidic Cannabinoids+Non-acidic Cannabinoids. LOD= Limit of Detection, LOQ= Limit of Quantitation, ND= Not Detected, NR= Not Reported. Potency is reported on a dry weight basis. Instrumentation and analysis SOPs used: Cannabinoids:UHPLC-DAD(POT-INST-005), Moisture:Moisture Analyzer (MOISTURE-001), Water Activity: Water Activity Meter (WA-INST-002), Foreign Material:Microscope (FOREIGN-001). Density measured at 19-24 °C, Water Activity measured at 0-90% RH. All QA submitted by the client, All CA State Compliance sampled using SAMPL-SOP-001.

Terpene Profile

 Analyte
 LOQ (mg/g)
 LOD (mg/g)
 M mg/g
 Analyte
 LOQ (mg/g)
 LOD (mg/g)
 % mg/g

NR= Not Reported (no analysis was performed), ND= Not Detected (the concentration is less then the Limit of Detection (LOD)). Analytical instrumentation used: HS-GC-MS; samples analyzed according to SOP TERP-INST-003.



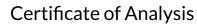
Infinite Chemical Analysis Labs 8312 Miramar Mall San Diego, CA (858) 623-2740 www.infiniteCAL.com Lic# C8-0000047-LIC

Josh Swider
Lab Director, Managing Partner

06/18/2024

Confident LIMS
All Rights Reserved
coa.support@confidentlims.com
(866) 506-5866





QA SAMPLE - INFORMATIONAL ONLY

2 of 3

ICAL ID: 20240612-030 Sample: CA240612-005-007 Urb 100mg D8/D9 Blue Watermelon Strain: Urb 100mg D8/D9 Blue Watermelon Category: Ingestible Type: Other

Urb Lic. # 5511 95th Ave, Kenosha, WI, 53144 Kenosha, WI 53144

Lic.#

Batch#: 061024BW Batch Size Collected: Total Batch Size: Collected: 06/18/2024; Received: 06/18/2024 Completed: 06/18/2024

Residual Solvent Analysis

Category 1	LOQ LOD L	imit St	atus	Category 2		LOQ	LOD	Limit	Status	Category 2		LOQ	LOD	Limit	Status
	μg/g μg/g μg/g	µg/g			μg/g	μg/g	μg/g	µg/g			μg/g	μg/g	μg/g	μg/g	
1,2-Dichloro-Ethane	ND 0.264 0.088	1	Pass	Acetone	ND	51.246	0.716	5000	Pass	n-Hexane	ND	0.281	0.027	290	Pass
Benzene	ND 0.052 0.017	1	Pass	Acetonitrile	ND	0.42	0.14	410	Pass	Isopropanol	ND	2.86	0.614	5000	Pass
Chloroform	ND 0.076 0.025	1	Pass	Butane	ND	4.849	0.748	5000	Pass	Methanol	ND	2.602	0.867	3000	Pass
Ethylene Oxide	ND 0.579 0.179	1	Pass	Ethanol	ND	7.575	2.525	5000	Pass	Pentane	ND	5.075	1.692	5000	Pass
Methylene-Chloride	ND 0.729 0.08	1	Pass	Ethyl-Acetate	ND	2.288	0.175	5000	Pass	Propane	ND	9.709	3.236	5000	Pass
Trichloroethene	ND 0.145 0.028	1	Pass	Ethyl-Ether	ND	2.869	0.389	5000	Pass	Toluene	ND	0.864	0.067	890	Pass
				Heptane	ND	2.859	0.496	5000	Pass	Xylenes	ND	2.572	0.326	2170	Pass

NR= Not Reported (no analysis was performed), ND= Not Detected (the concentration is less then the Limit of Detection (LOD)). Analytical instrumentation used: HS-GC-MS; samples analyzed according to SOP RS-INST-003.

Heavy Metal Screening

		LOQ	LOD	Limit	Status
	μg/g	µg/g	μg/g	µg/g	_
Arsenic	<loq< td=""><td>0.009</td><td>0.003</td><td>1.5</td><td>Pass</td></loq<>	0.009	0.003	1.5	Pass
Cadmium	ND	0.002	0.001	0.5	Pass
Lead	0.009	0.004	0.001	0.5	Pass
Mercury	ND	0.014	0.005	1.5	Pass

NR= Not Reported (no analysis was performed), ND= Not Detected (the concentration is less then the Limit of Detection (LOD)). Analytical instrumentation used: ICP-MS; samples analyzed according to SOP HM-INST-003.

Microbiological Screening

	Limit	Result	Status
	CFU/g	CFU/g	
Aspergillus flavus		NR	NT
Aspergillus fumigatus		NR	NT
Aspergillus niger		NR	NT
Aspergillus terreus		NR	NT
STEC		Not Detected	Pass
Salmonella SPP		Not Detected	Pass

ND=Not Detected. Analytical instrumentation used:qPCR; samples analyzed according to SOP MICRO-INST-001.

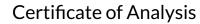


Infinite Chemical Analysis Labs 8312 Miramar Mall San Diego, CA (858) 623-2740 www.infiniteCAL.com Lic# C8-0000047-LIC

Josh Swider
Lab Director, Managing Partner
06/18/2024

Confident LIMS
All Rights Reserved
coa.support@confidentlims.com
(866) 506-5866
www.confidentlims.com





QA SAMPLE - INFORMATIONAL ONLY

3 of 3

Status

Tested

Tested

Tested

Tested

Pass Pass

ICAL ID: 20240612-030 Sample: CA240612-005-007 Urb 100mg D8/D9 Blue Watermelon Strain: Urb 100mg D8/D9 Blue Watermelon Category: Ingestible Type: Other

ND

ND

ND

0.047

0.032

0.042

Urb Lic. # 5511 95th Ave, Kenosha, WI, 53144 Kenosha, WI 53144

Lic.#

Batch#: 061024BW Batch Size Collected: Total Batch Size: Collected: 06/18/2024; Received: 06/18/2024 Completed: 06/18/2024

µg/kg

2.6

2.04

2.97

1.89

3.87

μg/kg 7.88

6.18

8.99

5.72

11.72

Limit

µg/kg

Chemical Residue Screening

Category 1		LOQ	LOD	Status	Mycotoxins	
_	μg/g	μg/g	μg/g		•	μg/kg
Aldicarb	ND	0.065	0.022	Pass	B1	ND
Carbofuran	ND	0.030	0.009	Pass	B2	ND
Chlordane	ND	0.075	0.025	Pass	G1	ND
Chlorfenapyr	ND	0.075	0.025	Pass	G2	ND
Chlorpyrifos	ND	0.053	0.018	Pass	Ochratoxin A	ND
Coumaphos	ND	0.056	0.018	Pass	Total Aflatoxins	ND
Daminozide .	ND	0.079	0.026	Pass		
Dichlorvos	ND	0.067	0.022	Pass		
Dimethoate	ND	0.036	0.012	Pass		
Ethoprophos	ND	0.053	0.017	Pass		
Etofenprox	ND	0.030	0.008	Pass		
Fenoxycarb	ND	0.043	0.014	Pass		
Fipronil	ND	0.045	0.015	Pass		
lmazalil	ND	0.047	0.016	Pass		
Methiocarb	ND	0.047	0.016	Pass		
Mevinphos	ND	0.042	0.014	Pass		
Paclobutrazol	ND	0.040	0.013	Pass		
Parathion Methyl	ND	0.024	0.008	Pass		

0.016

0.011

0.014

Catagom, 2		LOQ	LOD	Limit	Ctatus	Catagory 2		LOQ	LOD	Limit	Ctatus
Category 2					Status	Category 2		-			Status
A1	μg/g	µg/g	µg/g	µg/g	-		μg/g	µg/g	µg/g	µg/g	-
Abamectin	ND	0.030	0.010	0.3	Pass	Kresoxim Methyl	ND	0.038	0.012	1	Pass
Acephate	ND	0.050	0.016	5	Pass	Malathion	ND	0.035	0.012	5	Pass
Acequinocyl	ND	0.059	0.019	4	Pass	Metalaxyl	ND	0.031	0.010	15	Pass
Acetamiprid	ND	0.044	0.015	5	Pass	Methomyl	ND	0.048	0.016	0.1	Pass
Azoxystrobin	ND	0.029	0.010	40	Pass	Myclobutanil	ND	0.055	0.018	9	Pass
Bifenazate	ND	0.035	0.012	5	Pass	Naled	ND	0.051	0.017	0.5	Pass
Bifenthrin	ND	0.040	0.013	0.5	Pass	Oxamyl	ND	0.046	0.015	0.3	Pass
Boscalid	ND	0.060	0.020	10	Pass	Pentachloronitrobenzene	ND	0.054	0.018	0.2	Pass
Captan	ND	0.358	0.120	5	Pass	Permethrin	ND	0.030	0.008	20	Pass
Carbaryl	ND	0.049	0.016	0.5	Pass	Phosmet	ND	0.038	0.012	0.2	Pass
Chlorantraniliprole	ND	0.063	0.021	40	Pass	Piperonyl Butoxide	ND	0.030	0.008	8	Pass
Clofentezine	ND	0.039	0.013	0.5	Pass	Prallethrin	ND	0.068	0.023	0.4	Pass
Cyfluthrin	ND	0.056	0.019	1	Pass	Propiconazole	ND	0.059	0.019	20	Pass
Cypermethrin	ND	0.044	0.015	1	Pass	Pyrethrins	ND	0.030	0.004	1	Pass
Diazinon	ND	0.030	0.006	0.2	Pass	Pyridaben	ND	0.035	0.012	3	Pass
Dimethomorph	ND	0.042	0.014	20	Pass	Spinetoram	ND	0.030	0.006	3	Pass
Etoxazole .	ND	0.030	0.008	1.5	Pass	Spinosad	ND	0.030	0.004	3	Pass
Fenhexamid	ND	0.039	0.013	10	Pass	Spiromesifen	ND	0.042	0.014	12	Pass
Fenpyroximate	ND	0.030	0.010	2	Pass	Spirotetramat	ND	0.041	0.013	13	Pass
Flonicamid	ND	0.081	0.027	2	Pass	Tebuconazole	ND	0.044	0.014	2	Pass
Fludioxonil	ND	0.046	0.015	30	Pass	Thiamethoxam	ND	0.055	0.018	4.5	Pass
Hexythiazox	ND	0.078	0.026	2	Pass	Trifloxystrobin	ND	0.031	0.010	30	Pass
Imidacloprid	ND	0.071	0.023	3	Pass						

Pass

Pass

Pass

Other Analyte(s):

NR= Not Reported (no analysis was performed), ND= Not Detected (the concentration is less then the Limit of Detection (LOD)). Analytical instrumentation used: LC-MS-MS & GC-MS-MS; samples analyzed according to SOPs PESTMYCO-LC-INST-004 and PEST-GC-INST-003.



Propoxur Spiroxamine

Thiacloprid

Infinite Chemical Analysis Labs 8312 Miramar Mall San Diego, CA (858) 623-2740 www.infiniteCAL.com Lic# C8-0000047-LIC

Josh M. SWIDER

Josh Swider

Josh Swider Lab Director, Managing Partner 06/18/2024 Confident LIMS
All Rights Reserved
coa.support@confidentlims.com
(866) 506-5866
www.confidentlims.com



1 of 1

Urb 100mg D8/D9 Berry Burst

Sample ID: SA-240619-42594

Batch: 061024BB

Type: Finished Product - Ingestible

Matrix: Edible - Gummy Unit Mass (g): 3.76233

Received: 06/19/2024 Completed: 06/21/2024 Client Lifted Made 5511 95th Ave Kenosha, WI 53144 USA



Summary

Test Cannabinoids **Date Tested** 06/21/2024

Status **Tested**

0.253 % Total Δ9-THC

1.91% Δ8-ΤΗС

2.57 % Total Cannabinoids **Not Tested**

Moisture Content Foreign Matter

Not Tested Yes

> Internal Standard Normalization

Cannabinoids by HPLC-PDA and GC-MS/MS

Analyte	LOD (%)	LOQ (%)	Result (%)	Result (mg/unit)
CBC	0.00095	0.00284	ND ND	ND ND
CBCA	0.00181	0.00543	ND	ND
CBCV	0.0006	0.0018	ND	ND
CBD	0.00081	0.00242	<loq< td=""><td><loq< td=""></loq<></td></loq<>	<loq< td=""></loq<>
CBDA	0.00043	0.0013	ND	ND
CBDV	0.00061	0.00182	ND	ND
CBDVA	0.00021	0.00063	ND	ND
CBG	0.00057	0.00172	ND	ND
CBGA	0.00049	0.00147	ND	ND
CBL	0.00112	0.00335	<loq< td=""><td><loq< td=""></loq<></td></loq<>	<loq< td=""></loq<>
CBLA	0.00124	0.00371	ND	ND
CBN	0.00056	0.00169	0.0175	0.658
CBNA	0.0006	0.00181	ND	ND
CBT	0.0018	0.0054	<loq< td=""><td><loq< td=""></loq<></td></loq<>	<loq< td=""></loq<>
14,8-iso-THC	0.0067	0.02	0.247	9.31
\8-iso-THC	0.0067	0.02	0.0949	3.57
V8-THC	0.00104	0.00312	1.91	72.0
\8-THCV	0.0067	0.02	0.0448	1.69
19-THC	0.00076	0.00227	0.253	9.53
19-THCA	0.00084	0.00251	ND	ND
19-THCV	0.00069	0.00206	0.00250	0.0941
19-THCVA	0.00062	0.00186	ND	ND
exo-THC	0.0067	0.02	<loq< td=""><td><loq< td=""></loq<></td></loq<>	<loq< td=""></loq<>
「otal Δ9-THC			0.253	9.53
Total .			2.57	96.8

ND = Not Detected; NT = Not Tested; LOD = Limit of Detection; LOQ = Limit of Quantitation; RL = Reporting Limit; \(\Delta = Delta; \) Total \(\Delta \) O-THC = \(\Delta - THC \) + \(\Delta - THC \); Total \(\Delta \) TOTAL (BD) = CBDA * 0.877 + \(\Delta - DElta \);

Generated By: Alex Morris Quality Manager Date: 06/21/2024

Tested By: Nicholas Howard Scientist Date: 06/21/2024







ISO/IEC 17025:2017 Accredited Accreditation #108651



Certificate of Analysis

QA SAMPLE - INFORMATIONAL ONLY

Urb Lic. # 5511 95th Ave, Kenosha, WI, 53144 Kenosha, WI 53144

Lic.#

Batch#: 061024BB Batch Size Collected: Total Batch Size: Collected: 06/18/2024; Received: 06/18/2024 Completed: 06/18/2024

Δ9-ΤΗС

Strain: Urb 100mg D8/D9 Berry Burst

NT NT Water Activity

ICAL ID: 20240612-029

Category: Ingestible

Type: Other

Sample: CA240612-005-006

Urb 100mg D8/D9 Berry Burst

CBD **NT**

Pass

Pass

Pass

Pass

Pass

Pass

Total Cannabinoids **NT**

Sum of Cannabinoids **NT**

Total Terpenes

NT

NT

Moisture

Summary
Batch
Residual Solvents
Microbials
Mycotoxins
Heavy Metals
Pesticides

RS-PREP-001 06/13/2024
MICRO-PREP-001 06/14/2024
PESTMYCO-LC-PREP-001 06/13/2024
HM-PREP-001 06/13/2024
PEST-GC-PREP-001/
PEST-GC-PREP-001

To Add Normal Real

Scan to see results

Cannabinoid Profile

 Analyte
 LOQ (mg/g)
 LOD (mg/g)
 % mg/g
 Analyte
 LOQ (mg/g)
 LOD (mg/g)
 % mg/g

Total THC=THCa*0.877 + d9-THC + d8-THC; Total CBD = CBDa*0.877 + CBD. Total Cannabinoids=(Acidic Cannabinoids)*0.877+Non-acidic Cannabinoids; Sum of Cannabinoids=Acidic Cannabinoids+Non-acidic Cannabinoids. LOD= Limit of Detection, LOQ= Limit of Quantitation, ND= Not Detected, NR= Not Reported. Potency is reported on a dry weight basis. Instrumentation and analysis SOPs used: Cannabinoids:UHPLC-DAD(POT-INST-005), Moisture:Moisture Analyzer (MOISTURE-001), Water Activity:Water Activity Meter (WA-INST-002), Foreign Material:Microscope (FOREIGN-001). Density measured at 19-24 °C, Water Activity measured at 0-90% RH. All QA submitted by the client, All CA State Compliance sampled using SAMPL-SOP-001.

Terpene Profile

 Analyte
 LOQ (mg/g)
 LOD (mg/g)
 M mg/g
 Analyte
 LOQ (mg/g)
 LOD (mg/g)
 % mg/g

NR= Not Reported (no analysis was performed), ND= Not Detected (the concentration is less then the Limit of Detection (LOD)). Analytical instrumentation used: HS-GC-MS; samples analyzed according to SOP TERP-INST-003.

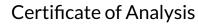


Infinite Chemical Analysis Labs 8312 Miramar Mall San Diego, CA (858) 623-2740 www.infiniteCAL.com Lic# C8-000047-LIC

Josh M Swider
Josh Swider

Josh Swider Lab Director, Managing Partner 06/18/2024 Confident LIMS
All Rights Reserved
coa.support@confidentlims.com
(866) 506-5866





QA SAMPLE - INFORMATIONAL ONLY

2 of 3

ICAL ID: 20240612-029 Sample: CA240612-005-006 Urb 100mg D8/D9 Berry Burst Strain: Urb 100mg D8/D9 Berry Burst Category: Ingestible Type: Other

Urb Lic. # 5511 95th Ave, Kenosha, WI, 53144 Kenosha, WI 53144

Lic.#

Batch#: 061024BB Batch Size Collected: Total Batch Size: Collected: 06/18/2024; Received: 06/18/2024 Completed: 06/18/2024

Residual Solvent Analysis

Category 1	LOQ LOD L	imit St a	atus	Category 2		LOQ	LOD	Limit	Status	Category 2		LOQ	LOD	Limit	Status
	µg/g µg/g µg/g		_	_	μg/g	µg/g	µg/g	µg/g			μg/g	µg/g	µg/g	µg/g	
1,2-Dichloro-Ethane	ND 0.264 0.088	1	Pass	Acetone	ND	51.246	0.716	5000	Pass	n-Hexane	ND	0.281	0.027	290	Pass
Benzene	ND 0.052 0.017	1	Pass	Acetonitrile	ND	0.42	0.14	410	Pass	Isopropanol	ND	2.86	0.614	5000	Pass
Chloroform	ND 0.076 0.025	1	Pass	Butane	ND	4.849	0.748	5000	Pass	Methanol	ND	2.602	0.867	3000	Pass
Ethylene Oxide	ND 0.579 0.179	1	Pass	Ethanol	ND	7.575	2.525	5000	Pass	Pentane	ND	5.075	1.692	5000	Pass
Methylene-Chloride	ND 0.729 0.08	1	Pass	Ethyl-Acetate	ND	2.288	0.175	5000	Pass	Propane	ND	9.709	3.236	5000	Pass
Trichloroethene	ND 0.145 0.028	1	Pass	Ethyl-Ether	ND	2.869	0.389	5000	Pass	Toluene	ND	0.864	0.067	890	Pass
				Heptane	ND	2.859	0.496	5000	Pass	Xylenes	ND	2.572	0.326	2170	Pass

NR= Not Reported (no analysis was performed), ND= Not Detected (the concentration is less then the Limit of Detection (LOD)). Analytical instrumentation used: HS-GC-MS; samples analyzed according to SOP RS-INST-003.

Heavy Metal Screening

		LOQ	LOD	Limit	Status
	μg/g	µg/g	μg/g	μg/g	_
Arsenic	<loq< td=""><td>0.009</td><td>0.003</td><td>1.5</td><td>Pass</td></loq<>	0.009	0.003	1.5	Pass
Cadmium	ND	0.002	0.001	0.5	Pass
Lead	0.008	0.004	0.001	0.5	Pass
Mercury	ND	0.014	0.005	1.5	Pass

NR= Not Reported (no analysis was performed), ND= Not Detected (the concentration is less then the Limit of Detection (LOD)). Analytical instrumentation used: ICP-MS; samples analyzed according to SOP HM-INST-003.

Microbiological Screening

	Limit	Result	Status
	CFU/g	CFU/g	
Aspergillus flavus		NR	NT
Aspergillus fumigatus		NR	NT
Aspergillus niger		NR	NT
Aspergillus terreus		NR	NT
STEC		Not Detected	Pass
Salmonella SPP		Not Detected	Pass

 $ND = Not\ Detected.\ Analytical\ instrumentation\ used: qPCR; samples\ analyzed\ according\ to\ SOP\ MICRO-INST-001.$

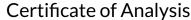


Infinite Chemical Analysis Labs 8312 Miramar Mall San Diego, CA (858) 623-2740 www.infiniteCAL.com Lic# C8-0000047-LIC

Josh Swider

Josh Swider Lab Director, Managing Partner 06/18/2024 Confident LIMS All Rights Reserved coa.support@confidentlims.com (866) 506-5866 www.confidentlims.com





ND

ND

0.032

0.042

0.011

0.014

QA SAMPLE - INFORMATIONAL ONLY

3 of 3

Status

Tested

Tested

Tested

Tested

Pass Pass

ICAL ID: 20240612-029 Sample: CA240612-005-006 Urb 100mg D8/D9 Berry Burst Strain: Urb 100mg D8/D9 Berry Burst Category: Ingestible Type: Other

Urb Lic. # 5511 95th Ave, Kenosha, WI, 53144 Kenosha, WI 53144

Lic.#

Batch#: 061024BB Batch Size Collected: Total Batch Size: Collected: 06/18/2024; Received: 06/18/2024 Completed: 06/18/2024

Limit

µg/kg

Chemical Residue Screening

Category 1		LOQ	LOD	Status	Mycotoxins		LOQ	LOD
	μg/g	µg/g	µg/g			μg/kg	µg/kg	µg/kg
Aldicarb	ND	0.065	0.022	Pass	B1	ND	7.88	2.6
Carbofuran	ND	0.030	0.009	Pass	B2	ND	6.18	2.04
Chlordane	ND	0.075	0.025	Pass	G1	ND	8.99	2.97
Chlorfenapyr	ND	0.075	0.025	Pass	G2	ND	5.72	1.89
Chlorpyrifos	ND	0.053	0.018	Pass	Ochratoxin A	ND	11.72	3.87
Coumaphos	ND	0.056	0.018	Pass	Total Aflatoxins	ND		
Daminozide	ND	0.079	0.026	Pass				
Dichlorvos	ND	0.067	0.022	Pass				
Dimethoate	ND	0.036	0.012	Pass				
Ethoprophos	ND	0.053	0.017	Pass				
Etofenprox	ND	0.030	0.008	Pass				
Fenoxycarb	ND	0.043	0.014	Pass				
Fipronil	ND	0.045	0.015	Pass				
Imazalil	ND	0.047	0.016	Pass				
Methiocarb	ND	0.047	0.016	Pass				
Mevinphos	ND	0.042	0.014	Pass				
Paclobutrazol	ND	0.040	0.013	Pass				
Parathion Methyl	ND	0.024	0.008	Pass				
Propoxur	ND	0.047	0.016	Pass				

Category 2		LOQ	LOD	Limit	Status	Category 2		LOQ	LOD	Limit	Status
	μg/g	µg/g	μg/g	µg/g			μg/g	μg/g	μg/g	µg/g	
Abamectin	ND	0.030	0.010	0.3	Pass	Kresoxim Methyl	ND	0.038	0.012	1	Pass
Acephate	ND	0.050	0.016	5	Pass	Malathion	ND	0.035	0.012	5	Pass
Acequinocyl	ND	0.059	0.019	4	Pass	Metalaxyl	ND	0.031	0.010	15	Pass
Acetamiprid	ND	0.044	0.015	5	Pass	Methomyl	ND	0.048	0.016	0.1	Pass
Azoxystrobin	ND	0.029	0.010	40	Pass	Myclobutanil	ND	0.055	0.018	9	Pass
Bifenazate	ND	0.035	0.012	5	Pass	Naled	ND	0.051	0.017	0.5	Pass
Bifenthrin	ND	0.040	0.013	0.5	Pass	Oxamyl	ND	0.046	0.015	0.3	Pass
Boscalid	ND	0.060	0.020	10	Pass	Pentachloronitrobenzene	ND	0.054	0.018	0.2	Pass
Captan	ND	0.358	0.120	5	Pass	Permethrin	ND	0.030	0.008	20	Pass
Carbaryl	ND	0.049	0.016	0.5	Pass	Phosmet	ND	0.038	0.012	0.2	Pass
Chlorantraniliprole	ND	0.063	0.021	40	Pass	Piperonyl Butoxide	ND	0.030	0.008	8	Pass
Clofentezine	ND	0.039	0.013	0.5	Pass	Prallethrin	ND	0.068	0.023	0.4	Pass
Cyfluthrin	ND	0.056	0.019	1	Pass	Propiconazole	ND	0.059	0.019	20	Pass
Cypermethrin	ND	0.044	0.015	1	Pass	Pyrethrins	ND	0.030	0.004	1	Pass
Diazinon	ND	0.030	0.006	0.2	Pass	Pyridaben	ND	0.035	0.012	3	Pass
Dimethomorph	ND	0.042	0.014	20	Pass	Spinetoram	ND	0.030	0.006	3	Pass
Etoxazole	ND	0.030	0.008	1.5	Pass	Spinosad	ND	0.030	0.004	3	Pass
Fenhexamid	ND	0.039	0.013	10	Pass	Spiromesifen	ND	0.042	0.014	12	Pass
Fenpyroximate	ND	0.030	0.010	2	Pass	Spirotetramat	ND	0.041	0.013	13	Pass
Flonicamid	ND	0.081	0.027	2	Pass	Tebuconazole	ND	0.044	0.014	2	Pass
Fludioxonil	ND	0.046	0.015	30	Pass	Thiamethoxam	ND	0.055	0.018	4.5	Pass
Hexythiazox	ND	0.078	0.026	2	Pass	Trifloxystrobin	ND	0.031	0.010	30	Pass
<u>Imidacloprid</u>	ND	0.071	0.023	3	Pass	·					

Pass

Pass

Other Analyte(s):

NR= Not Reported (no analysis was performed), ND= Not Detected (the concentration is less then the Limit of Detection (LOD)). Analytical instrumentation used: LC-MS-MS & GC-MS-MS; samples analyzed according to SOPs PESTMYCO-LC-INST-004 and PEST-GC-INST-003.



Spiroxamine

Thiacloprid

Infinite Chemical Analysis Labs 8312 Miramar Mall San Diego, CA (858) 623-2740 www.infiniteCAL.com Lic# C8-0000047-LIC

Josh Swider

Josh Swider Lab Director, Managing Partner 06/18/2024 Confident LIMS All Rights Reserved coa.support@confidentlims.com (866) 506-5866 www.confidentlims.com

