1 of 1

Urb 100mg D8/D9 Lavish Fresa

Sample ID: SA-240625-42980

Batch: 062424LF

Type: Finished Product - Ingestible

Matrix: Edible - Gummy Unit Mass (g): 5.15752 Received: 06/25/2024 Completed: 06/28/2024 Client Lifted Made 5511 95th Ave Kenosha, WI 53144 USA



Summary

TestCannabinoids

Date Tested 06/28/2024

Status Tested

0.178 %Total Δ9-THC

1.53 % Δ8-THC 1.84 %

Total Cannabinoids

Not Tested

Moisture Content

Not Tested

Foreign Matter

Yes

Internal Standard Normalization

Cannabinoids by HPLC-PDA and GC-MS/MS

Analyte	LOD	LOQ	Result	Result
	(%)	(%)	(%)	(mg/unit)
CBC	0.00095	0.00284	<loq< td=""><td><loq< td=""></loq<></td></loq<>	<loq< td=""></loq<>
CBCA	0.00181	0.00543	ND	ND
CBCV	0.0006	0.0018	ND	ND
CBD	0.00081	0.00242	0.0333	1.72
CBDA	0.00043	0.0013	ND	ND
CBDV	0.00061	0.00182	ND	ND
CBDVA	0.00021	0.00063	ND	ND
CBG	0.00057	0.00172	0.00300	0.155
CBGA	0.00049	0.00147	ND	ND
CBL	0.00112	0.00335	ND	ND
CBLA	0.00124	0.00371	ND	ND
CBN	0.00056	0.00169	<loq< td=""><td><loq< td=""></loq<></td></loq<>	<loq< td=""></loq<>
CBNA	0.0006	0.00181	ND	ND
CBT	0.0018	0.0054	<loq< td=""><td><loq< td=""></loq<></td></loq<>	<loq< td=""></loq<>
Δ4,8-iso-THC	0.00067	0.002	0.0742	3.83
Δ8-iso-THC	0.00067	0.002	0.0161	0.830
Δ8-ΤΗС	0.00104	0.00312	1.53	79.0
Δ8-ΤΗCV	0.00067	0.002	0.00320	0.165
Δ9-ΤΗС	0.00076	0.00227	0.178	9.17
Δ9-ΤΗCΑ	0.00084	0.00251	ND	ND
Δ9-ΤΗCV	0.00069	0.00206	ND	ND
Δ9-ΤΗCVA	0.00062	0.00186	ND	ND
exo-THC	0.00067	0.002	ND	ND
Total Δ9-THC			0.178	9.17
Total			1.84	94.8

ND = Not Detected; NT = Not Tested; LOD = Limit of Detection; LOQ = Limit of Quantitation; RL = Reporting Limit; \(\Delta = Delta; \) Total \(\Delta \) 9-THC = \(\Delta \)-THC + \(\Delta \)-THC; Total \(\Delta \) D= CBDA * 0.877 + \(\Delta \)-THC (BD);

Generated By: Ryan Bellone CCO

Date: 06/28/2024

Tested By: Scott Caudill Laboratory Manager Date: 06/28/2024





PJLA Testing ISO/IEC 17025:2017 Accredited Accreditation #108651





Certificate of Analysis

QA SAMPLE - INFORMATIONAL ONLY

Lic.#

Batch#: 062424LF Batch Size Collected: Total Batch Size: Collected: 06/28/2024; Received: 06/28/2024 Completed: 06/28/2024

 Moisture
 Δ9-THC
 CBD
 Total Cannabinoids
 Sum of Cannabinoids
 Total Terpenes

 NT
 NT
 NT
 NT
 NT
 NT

 Water Activity
 NT
 NT
 NT
 NT
 NT

NT

Type: Other

Summary **SOP** Used **Date Tested** Batch **Pass** RS-PREP-001 06/26/2024 Residual Solvents **Pass** MICRO-PREP-001 06/27/2024 06/25/2024 Microbials Pass PESTMYCO-LC-PREP-001 Pass Mycotoxins HM-PREP-001 PESTMYCO-LC-PREP-001/ Héavy Metals **Pass** Pesticides 06/26/2024 **Pass** PEST-GC-PREP-001





Scan to see results

Cannabinoid Profile

Total THC=THCa*0.877 + d9-THC + d8-THC; Total CBD = CBDa*0.877 + CBD. Total Cannabinoids=(Acidic Cannabinoids)*0.877+Non-acidic Cannabinoids; Sum of Cannabinoids=Acidic Cannabinoids+Non-acidic Cannabinoids. LOD= Limit of Detection, LOQ= Limit of Quantitation, ND= Not Detected, NR= Not Reported. Potency is reported on a dry weight basis. Instrumentation and analysis SOPs used: Cannabinoids:UHPLC-DAD(POT-INST-005), Moisture:Moisture Analyzer (MOISTURE-001), Water Activity:Water Activity Meter (WA-INST-002), Foreign Material:Microscope (FOREIGN-001). Density measured at 19-24 °C, Water Activity measured at 0-90% RH. All QA submitted by the client, All CA State Compliance sampled using SAMPL-SOP-001.

Terpene Profile

NR= Not Reported (no analysis was performed), ND= Not Detected (the concentration is less then the Limit of Detection (LOD)). Analytical instrumentation used: HS-GC-MS; samples analyzed according to SOP TERP-INST-003.



Infinite Chemical Analysis Labs 8312 Miramar Mall San Diego, CA (858) 623-2740 www.infiniteCAL.com Lic# C8-000047-LIC

Josh M Swider

Josh Swider Lab Director, Managing Partner 06/28/2024 Confident LIMS
All Rights Reserved
coa.support@confidentlims.com
(866) 506-5866





2 of 3

ICAL ID: 20240625-016 Sample: CA240625-003-008 Urb 100mg D8/D9 Lavish Fresa Strain: Urb 100mg D8/D9 Lavish Fresa Category: Ingestible Type: Other

Urb Lic. # 5511 95th Ave, Kenosha, WI, 53144 Kenosha, WI 53144

Lic.#

Batch#: 062424LF Batch Size Collected: Total Batch Size: Collected: 06/28/2024; Received: 06/28/2024 Completed: 06/28/2024

Residual Solvent Analysis

Category 1	LOQ LOD I	Limit	Status	Category 2		LOQ	LOD	Limit	Status	Category 2		LOQ	LOD	Limit	Status
	µg/g µg/g µg/g	μg/g			μg/g	μg/g	μg/g	µg/g			μg/g	μg/g	μg/g	μg/g	
1,2-Dichloro-Ethane	ND 0.264 0.088	1	Pass	Acetone	ND	51.246	0.716	5000	Pass	n-Hexane	ND	0.281	0.027	290	Pass
Benzene	ND 0.052 0.017	1	Pass	Acetonitrile	ND	0.42	0.14	410	Pass	Isopropanol	ND	2.86	0.614	5000	Pass
Chloroform	ND 0.076 0.025	1	Pass	Butane	<loq< th=""><th>4.849</th><th>0.748</th><th>5000</th><th>Pass</th><th>Methanol</th><th>ND</th><th>2.602</th><th>0.867</th><th>3000</th><th>Pass</th></loq<>	4.849	0.748	5000	Pass	Methanol	ND	2.602	0.867	3000	Pass
Ethylene Oxide	ND 0.579 0.179	1	Pass	Ethanol	ND	7.575	2.525	5000	Pass	Pentane	ND	5.075	1.692	5000	Pass
Methylene-Chloride	ND 0.729 0.08	1	Pass	Ethyl-Acetate	ND	2.288	0.175	5000	Pass	Propane	ND	9.709	3.236	5000	Pass
Trichloroethene	ND 0.145 0.028	1	Pass	Ethyl-Ether	ND	2.869	0.389	5000	Pass	Toluene	ND	0.864	0.067	890	Pass
-				Heptane	ND	2.859	0.496	5000	Pass	Xylenes	ND	2.572	0.326	2170	Pass

NR= Not Reported (no analysis was performed), ND= Not Detected (the concentration is less then the Limit of Detection (LOD)). Analytical instrumentation used: HS-GC-MS; samples analyzed according to SOP RS-INST-003.

Heavy Metal Screening

		LOQ	LOD	Limit	Status
	μg/g	µg/g	μg/g	μg/g	
Arsenic	ND	0.009	0.003	1.5	Pass
Cadmium	ND	0.002	0.001	0.5	Pass
Lead	0.007	0.004	0.001	0.5	Pass
Mercury	ND	0.014	0.005	1.5	Pass

NR= Not Reported (no analysis was performed), ND= Not Detected (the concentration is less then the Limit of Detection (LOD)). Analytical instrumentation used: ICP-MS; samples analyzed according to SOP HM-INST-003.

Microbiological Screening

	Limit	Result	Status
	CFU/g	CFU/g	
Aspergillus flavus		NR	NT
Aspergillus fumigatus		NR	NT
Aspergillus niger		NR	NT
Aspergillus terreus		NR	NT
STEC		Not Detected	Pass
Salmonella SPP		Not Detected	Pass

 $ND = Not\ Detected.\ Analytical\ instrumentation\ used: qPCR; samples\ analyzed\ according\ to\ SOP\ MICRO-INST-001.$



Infinite Chemical Analysis Labs 8312 Miramar Mall San Diego, CA (858) 623-2740 www.infiniteCAL.com Lic# C8-000047-LIC

Josh Swider

Josh Swider Lab Director, Managing Partner 06/28/2024 Confident LIMS All Rights Reserved coa.support@confidentlims.com (866) 506-5866 www.confidentlims.com







Spiroxamine

Thiacloprid

ICAL ID: 20240625-016 Sample: CA240625-003-008 Urb 100mg D8/D9 Lavish Fresa Strain: Urb 100mg D8/D9 Lavish Fresa Category: Ingestible Type: Other

ND

ND

0.032

0.042

0.011

0.014

Lic.# 5511 95th Ave, Kenosha, WI, 53144 Kenosha, WI 53144

Lic.#

Batch#: 062424LF Batch Size Collected: Total Batch Size: Collected: 06/28/2024; Received: 06/28/2024 Completed: 06/28/2024

Chemical Residue Screening

Category 1		LOQ	LOD	Status	Mycotoxins		LOQ	LOD	Limit	Status
A11:	µg/g	µg/g	µg/g		D4	μg/kg	μg/kg	µg/kg	µg/kg	
Aldicarb	ND	0.065	0.022	Pass	B1	ND	7.88	2.6		Tested
Carbofuran	ND	0.030	0.009	Pass	B2	ND	6.18	2.04		Tested
Chlordane	ND	0.075	0.025	Pass	G1	ND	8.99	2.97		Tested
Chlorfenapyr	ND	0.075	0.025	Pass	G2	ND	5.72	1.89		Tested
Chlorpyrifos	ND	0.053	0.018	Pass	Ochratoxin A	ND	11.72	3.87	20	Pass
Coumaphos	ND	0.056	0.018	Pass	Total Aflatoxins	ND			20	Pass
Daminozide	ND	0.079	0.026	Pass						
Dichlorvos	ND	0.067	0.022	Pass						
Dimethoate	ND	0.036	0.012	Pass						
Ethoprophos	ND	0.053	0.017	Pass						
Etofenprox	ND	0.030	0.008	Pass						
Fenoxycarb	ND	0.043	0.014	Pass						
Fipronil	ND	0.045	0.015	Pass						
lmazalil	ND	0.047	0.016	Pass						
Methiocarb	ND	0.047	0.016	Pass						
Mevinphos	ND	0.042	0.014	Pass						
Paclobutrazol	ND	0.040	0.013	Pass						
Parathion Methyl	ND	0.024	0.008	Pass						
Propoxur	ND	0.047	0.016	Pass						

Pass

Pass

Category 2		LOQ	LOD	Limit	Status	Category 2		LOQ	LOD	Limit	Status
	μg/g	µg/g	μg/g	µg/g			μg/g	μg/g	μg/g	µg/g	
Abamectin	ND	0.030	0.010	0.3	Pass	Kresoxim Methyl	ND	0.038	0.012	1	Pass
Acephate	ND	0.050	0.016	5	Pass	Malathion	ND	0.035	0.012	5	Pass
Acequinocyl	ND	0.059	0.019	4	Pass	Metalaxyl	ND	0.031	0.010	15	Pass
Acetamiprid	ND	0.044	0.015	5	Pass	Methomyl	ND	0.048	0.016	0.1	Pass
Azoxystrobin	ND	0.029	0.010	40	Pass	Myclobutanil	ND	0.055	0.018	9	Pass
Bifenazate	ND	0.035	0.012	5	Pass	Naled	ND	0.051	0.017	0.5	Pass
Bifenthrin	ND	0.040	0.013	0.5	Pass	Oxamyl	ND	0.046	0.015	0.3	Pass
Boscalid	ND	0.060	0.020	10	Pass	Pentachloronitrobenzene	ND	0.054	0.018	0.2	Pass
Captan	ND	0.358	0.120	5	Pass	Permethrin	ND	0.030	0.008	20	Pass
Carbaryl	ND	0.049	0.016	0.5	Pass	Phosmet	ND	0.038	0.012	0.2	Pass
Chlorantraniliprole	ND	0.063	0.021	40	Pass	Piperonyl Butoxide	ND	0.030	0.008	8	Pass
Clofentezine	ND	0.039	0.013	0.5	Pass	Prallethrin	ND	0.068	0.023	0.4	Pass
Cyfluthrin	ND	0.056	0.019	1	Pass	Propiconazole	ND	0.059	0.019	20	Pass
Cypermethrin	ND	0.044	0.015	1	Pass	Pyrethrins	ND	0.030	0.004	1	Pass
Diazinon	ND	0.030	0.006	0.2	Pass	Pyridaben	ND	0.035	0.012	3	Pass
Dimethomorph	ND	0.042	0.014	20	Pass	Spinetoram	ND	0.030	0.006	3	Pass
Etoxazole	ND	0.030	0.008	1.5	Pass	Spinosad	ND	0.030	0.004	3	Pass
Fenhexamid	ND	0.039	0.013	10	Pass	Spiromesifen	ND	0.042	0.014	12	Pass
Fenpyroximate	ND	0.030	0.010	2	Pass	Spirotetramat	ND	0.041	0.013	13	Pass
Flonicamid	ND	0.081	0.027	2	Pass	Tebuconazole	ND	0.044	0.014	2	Pass
Fludioxonil	ND	0.046	0.015	30	Pass	Thiamethoxam	ND	0.055	0.018	4.5	Pass
Hexythiazox	ND	0.078	0.026	2	Pass	Trifloxystrobin	ND	0.031	0.010	30	Pass
<u>Imidacloprid</u>	ND	0.071	0.023	3	Pass						

Other Analyte(s):

NR= Not Reported (no analysis was performed), ND= Not Detected (the concentration is less then the Limit of Detection (LOD)). Analytical instrumentation used: LC-MS-MS & GC-MS-MS; samples analyzed according to SOPs PESTMYCO-LC-INST-004 and PEST-GC-INST-003.



Infinite Chemical Analysis Labs 8312 Miramar Mall San Diego, CA (858) 623-2740 www.infiniteCAL.com Lic# C8-0000047-LIC

Josh Swider

Lab Director, Managing Partner 06/28/2024

Confident LIMS All Rights Reserved coa.support@confidentlims.com (866) 506-5866 www.confidentlims.com



KCA Laboratories 232 North Plaza Drive Nicholasville, KY 40356

+1-833-KCA-LABS https://kcalabs.com KDA Lic.# P_0058

1 of 1

Urb 100mg D8/D9 Berry Burst

Sample ID: SA-240625-42981

Batch: 062424BB

Type: Finished Product - Ingestible

Matrix: Edible - Gummy Unit Mass (g): 5.39818

Received: 06/25/2024 Completed: 06/28/2024 Client

Lifted Made 5511 95th Ave Kenosha, WI 53144

USA



Summary

Test Cannabinoids **Date Tested** 06/28/2024

Status **Tested**

0.185 % Total Δ9-THC

1.52 % Δ8-ΤΗС

1.84 % Total Cannabinoids

Not Tested Moisture Content **Not Tested**

Foreign Matter

Internal Standard Normalization

Yes

Cannabinoids by HPLC-PDA and GC-MS/MS

Analyte	LOD (%)	LOQ (%)	Result (%)	Result (mg/unit)
CBC	0.00095	0.00284	<loq< td=""><td><loq< td=""></loq<></td></loq<>	<loq< td=""></loq<>
CBCA	0.00181	0.00543	ND	ND
CBCV	0.0006	0.0018	ND	ND
CBD	0.00081	0.00242	0.0313	1.69
BDA	0.00043	0.0013	ND	ND
BDV	0.00061	0.00182	ND	ND
BDVA	0.00021	0.00063	ND	ND
BG	0.00057	0.00172	0.00370	0.200
BGA	0.00049	0,00147	ND	ND
BL	0.00112	0.00335	ND	ND
BLA	0.00124	0.00371	ND	ND
BN	0.00056	0.00169	<loq< td=""><td><loq< td=""></loq<></td></loq<>	<loq< td=""></loq<>
BNA	0.0006	0.00181	ND	ND
ВТ	0.0018	0.0054	<loq< td=""><td><loq< td=""></loq<></td></loq<>	<loq< td=""></loq<>
4,8-iso-THC	0.00067	0.002	0.0789	4.26
8-iso-THC	0.00067	0.002	0.0125	0.675
8-THC	0.00104	0.00312	1.52	82.2
8-THCV	0.00067	0.002	0.00380	0.205
9-THC	0.00076	0.00227	0.185	9.98
9-THCA	0.00084	0.00251	ND	ND
9-THCV	0.00069	0.00206	ND	ND
9-THCVA	0.00062	0.00186	ND	ND
xo-THC	0.00067	0.002	ND	ND
otal Δ9-THC			0.185	9.98
otal			1.84	99.2

ND = Not Detected; NT = Not Tested; LOD = Limit of Detection; LOQ = Limit of Quantitation; RL = Reporting Limit; \(\Delta = Delta; \) Total \(\Delta \) O-THC = \(\Delta - THC \) + \(\Delta - THC \); Total \(\Delta \) TOTAL (BD) = CBDA * 0.877 + \(\Delta - Delta \);

Generated By: Ryan Bellone CCO

Date: 06/28/2024

Tested By: Scott Caudill Laboratory Manager Date: 06/28/2024







This product or substance has been tested by KCA Laboratories using validated testing methodologies and an ISO/IEC 170252017 accredited quality system. Values reported relate only to the product or substance tested. The reported result is based on a sample weight. Unless otherwise stated, results of tests performed on all quality control samples met criteria for acceptance established by KCA Laboratories. KCA Laboratories makes no claims as to the efficacy, safety or other risks associated with any detected or non-detected amounts of any substances reported herein. This Certificate of Analysis shall not be reproduced except in full, without the written approval of KCA Laboratories KCA Laboratories and provide measurement uncertainty upon request.



Certificate of Analysis

QA SAMPLE - INFORMATIONAL ONLY

1 0

ICAL ID: 20240625-017 Sample: CA240625-003-009 Urb 100mg D8/D9 Berry Burst Strain: Urb 100mg D8/D9 Berry Burst Category: Ingestible Type: Other Urb Lic. # 5511 95th Ave, Kenosha, WI, 53144 Kenosha, WI 53144

Lic.#

Batch#: 062424BB Batch Size Collected: Total Batch Size: Collected: 06/28/2024; Received: 06/28/2024 Completed: 06/28/2024

Moisture	Δ9-ΤΗС	CBD	Total Cannabinoids	Sum of Cannabinoids	Total Terpenes
NT Water Activity NT	NT	NT	NT	NT	NT
<u> </u>	conti i n				

Summary SOP Used Date Tested Batch **Pass** RS-PREP-001 06/26/2024 Residual Solvents **Pass** MICRO-PREP-001 06/27/2024 06/25/2024 Microbials Pass PESTMYCO-LC-PREP-001 Pass Mycotoxins HM-PREP-001 PESTMYCO-LC-PREP-001/ Héavy Metals **Pass** Pesticides 06/26/2024 **Pass** PEST-GC-PREP-001





Scan to see results

Cannabinoid Profile

 Analyte
 LOQ (mg/g)
 LOD (mg/g)
 % mg/g
 Analyte
 LOQ (mg/g)
 LOD (mg/g)
 % mg/g

Total THC=THCa * 0.877 + d9-THC + d8-THC; Total CBD = CBDa * 0.877 + CBD. Total Cannabinoids=(Acidic Cannabinoids)*0.877+Non-acidic Cannabinoids; Sum of Cannabinoids=Acidic Cannabinoids+Non-acidic Cannabinoids. LOD= Limit of Detection, LOQ= Limit of Quantitation, ND= Not Detected, NR= Not Reported. Potency is reported on a dry weight basis. Instrumentation and analysis SOPs used: Cannabinoids:UHPLC-DAD(POT-INST-005), Moisture:Moisture Analyzer (MOISTURE-001), Water Activity: Water Activity Meter (WA-INST-002), Foreign Material:Microscope (FOREIGN-001). Density measured at 19-24 °C, Water Activity measured at 0-90% RH. All QA submitted by the client, All CA State Compliance sampled using SAMPL-SOP-001.

Terpene Profile

 Analyte
 LOQ (mg/g)
 LOD (mg/g)
 M mg/g
 Analyte
 LOQ (mg/g)
 LOD (mg/g)
 % mg/g

NR= Not Reported (no analysis was performed), ND= Not Detected (the concentration is less then the Limit of Detection (LOD)). Analytical instrumentation used: HS-GC-MS; samples analyzed according to SOP TERP-INST-003.



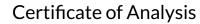
Infinite Chemical Analysis Labs 8312 Miramar Mall San Diego, CA (858) 623-2740 www.infiniteCAL.com Lic# C8-0000047-LIC

Josh M Swider

Josh Swider

Josh Swider Lab Director, Managing Partner 06/28/2024 Confident LIMS
All Rights Reserved
coa.support@confidentlims.com
(866) 506-5866





2 of 3

ICAL ID: 20240625-017 Sample: CA240625-003-009 Urb 100mg D8/D9 Berry Burst Strain: Urb 100mg D8/D9 Berry Burst Category: Ingestible Type: Other

Urb Lic. # 5511 95th Ave, Kenosha, WI, 53144 Kenosha, WI 53144

Lic.#

Batch#: 062424BB Batch Size Collected: Total Batch Size: Collected: 06/28/2024; Received: 06/28/2024 Completed: 06/28/2024

Residual Solvent Analysis

Category 1	LOQ	LOD	Limit :	Status	Category 2		LOQ	LOD	Limit	Status	Category 2		LOQ	LOD	Limit	Status
	μg/g μg/g	μg/g	μg/g			μg/g	μg/g	μg/g	μg/g			μg/g	μg/g	μg/g	μg/g	
1,2-Dichloro-Ethane	ND 0.264	0.088	1	Pass	Acetone	ND	51.246	0.716	5000	Pass	n-Hexane	ND	0.281	0.027	290	Pass
Benzene	ND 0.052	0.017	1	Pass	Acetonitrile	ND	0.42	0.14	410	Pass	Isopropanol	ND	2.86	0.614	5000	Pass
Chloroform	ND 0.076	0.025	1	Pass	Butane	ND	4.849	0.748	5000	Pass	Methanol	ND	2.602	0.867	3000	Pass
Ethylene Oxide	ND 0.579	0.179	1	Pass	Ethanol	ND	7.575	2.525	5000	Pass	Pentane	ND	5.075	1.692	5000	Pass
Methylene-Chloride	ND 0.729	0.08	1	Pass	Ethyl-Acetate	ND	2.288	0.175	5000	Pass	Propane	ND	9.709	3.236	5000	Pass
Trichloroethene	ND 0.145	0.028	1	Pass	Ethyl-Ether	ND	2.869	0.389	5000	Pass	Toluene	ND	0.864	0.067	890	Pass
					Heptane	ND	2.859	0.496	5000	Pass	Xylenes	ND	2.572	0.326	2170	Pass

NR= Not Reported (no analysis was performed), ND= Not Detected (the concentration is less then the Limit of Detection (LOD)). Analytical instrumentation used: HS-GC-MS; samples analyzed according to SOP RS-INST-003.

Heavy Metal Screening

		LOQ	LOD	Limit	<u>Status</u>
	μg/g	µg/g	μg/g	μg/g	
Arsenic	ND	0.009	0.003	1.5	Pass
Cadmium	ND	0.002	0.001	0.5	Pass
Lead	0.006	0.004	0.001	0.5	Pass
Mercury	ND	0.014	0.005	1.5	Pass

NR= Not Reported (no analysis was performed), ND= Not Detected (the concentration is less then the Limit of Detection (LOD)). Analytical instrumentation used: ICP-MS; samples analyzed according to SOP HM-INST-003.

Microbiological Screening

	Limit	Result	Status
	CFU/g	CFU/g	
Aspergillus flavus		NR	NT
Aspergillus fumigatus		NR	NT
Aspergillus niger		NR	NT
Aspergillus terreus		NR	NT
STEC		Not Detected	Pass
Salmonella SPP		Not Detected	Pass

ND=Not Detected. Analytical instrumentation used:qPCR; samples analyzed according to SOP MICRO-INST-001.

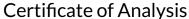


Infinite Chemical Analysis Labs 8312 Miramar Mall San Diego, CA (858) 623-2740 www.infiniteCAL.com Lic# C8-0000047-LIC

Josh Swider
Lab Director, Managing Partner
06/28/2024

Confident LIMS All Rights Reserved coa.support@confidentlims.com (866) 506-5866 www.confidentlims.com





ND

ND

ND

ND

0.024

0.047

0.042

QA SAMPLE - INFORMATIONAL ONLY

Status

Tested

Tested

Tested

Tested

Pass Pass

ICAL ID: 20240625-017 Sample: CA240625-003-009 Urb 100mg D8/D9 Berry Burst Strain: Urb 100mg D8/D9 Berry Burst Category: Ingestible

Urb Lic.# 5511 95th Ave, Kenosha, WI, 53144 Kenosha, WI 53144

Lic.#

Batch#: 062424BB Batch Size Collected: Total Batch Size: Collected: 06/28/2024; Received: 06/28/2024 Completed: 06/28/2024

µg/kg

2.6

2.04

2.97

1.89

3.87

Limit

µg/kg

Chemical Residue Screening

Type: Other

Category 1		LOQ	LOD	Status	Mycotoxins		LOQ
	μg/g	µg/g	µg/g			μg/kg	µg/kg
Aldicarb	ND	0.065	0.022	Pass	B1	ND	7.88
Carbofuran	ND	0.030	0.009	Pass	B2	ND	6.18
Chlordane	ND	0.075	0.025	Pass	G1	ND	8.99
Chlorfenapyr	ND	0.075	0.025	Pass	G2	ND	5.72
Chlorpyrifos	ND	0.053	0.018	Pass	Ochratoxin A	ND	11.72
Coumaphos	ND	0.056	0.018	Pass	Total Aflatoxins	ND	
Daminozide	ND	0.079	0.026	Pass			
Dichlorvos	ND	0.067	0.022	Pass			
Dimethoate	ND	0.036	0.012	Pass			
Ethoprophos	ND	0.053	0.017	Pass			
Etofenprox	ND	0.030	0.008	Pass			
Fenoxycarb	ND	0.043	0.014	Pass			
Fipronil	ND	0.045	0.015	Pass			
lmazalil	ND	0.047	0.016	Pass			
Methiocarb	ND	0.047	0.016	Pass			
Mevinphos	ND	0.042	0.014	Pass			
Paclobutrazol	ND	0.040	0.013	Pass			

0.008

0.016

0.011

0.014

Category 2		LOQ	LOD	Limit	Status	Category 2		LOQ	LOD	Limit	Status
	μg/g	μg/g	μg/g	µg/g			μg/g	μg/g	μg/g	μg/g	
Abamectin	ND	0.030	0.010	0.3	Pass	Kresoxim Methyl	ND	0.038	0.012	1	Pass
Acephate	ND	0.050	0.016	5	Pass	Malathion	ND	0.035	0.012	5	Pass
Acequinocyl	ND	0.059	0.019	4	Pass	Metalaxyl	ND	0.031	0.010	15	Pass
Acetamiprid	ND	0.044	0.015	5	Pass	Methomyl	ND	0.048	0.016	0.1	Pass
Azoxystrobin	ND	0.029	0.010	40	Pass	Myclobutanil	ND	0.055	0.018	9	Pass
Bifenazate	ND	0.035	0.012	5	Pass	Naled	ND	0.051	0.017	0.5	Pass
Bifenthrin	ND	0.040	0.013	0.5	Pass	Oxamyl	ND	0.046	0.015	0.3	Pass
Boscalid	ND	0.060	0.020	10	Pass	Pentachloronitrobenzene	ND	0.054	0.018	0.2	Pass
Captan	ND	0.358	0.120	5	Pass	Permethrin	ND	0.030	0.008	20	Pass
Carbaryl	ND	0.049	0.016	0.5	Pass	Phosmet	ND	0.038	0.012	0.2	Pass
Chlorantraniliprole	ND	0.063	0.021	40	Pass	Piperonyl Butoxide	ND	0.030	0.008	8	Pass
Clofentezine	ND	0.039	0.013	0.5	Pass	Prallethrin	ND	0.068	0.023	0.4	Pass
Cyfluthrin	ND	0.056	0.019	1	Pass	Propiconazole	ND	0.059	0.019	20	Pass
Cypermethrin	ND	0.044	0.015	1	Pass	Pyrethrins	ND	0.030	0.004	1	Pass
Diazinon	ND	0.030	0.006	0.2	Pass	Pyridaben	ND	0.035	0.012	3	Pass
Dimethomorph	ND	0.042	0.014	20	Pass	Spinetoram	ND	0.030	0.006	3	Pass
Etoxazole	ND	0.030	0.008	1.5	Pass	Spinosad	ND	0.030	0.004	3	Pass
Fenhexamid	ND	0.039	0.013	10	Pass	Spiromesifen	ND	0.042	0.014	12	Pass
Fenpyroximate	ND	0.030	0.010	2	Pass	Spirotetramat	ND	0.041	0.013	13	Pass
Flonicamid	ND	0.081	0.027	2	Pass	Tebuconazole	ND	0.044	0.014	2	Pass
Fludioxonil	ND	0.046	0.015	30	Pass	Thiamethoxam	ND	0.055	0.018	4.5	Pass
Hexythiazox	ND	0.078	0.026	2	Pass	Trifloxystrobin	ND	0.031	0.010	30	Pass
<u>Imidacloprid</u>	ND	0.071	0.023	3	Pass						

Pass

Pass

Pass

Pass

Other Analyte(s):

Parathion Methyl

Propoxur

Spiroxamine

Thiacloprid

NR= Not Reported (no analysis was performed), ND= Not Detected (the concentration is less then the Limit of Detection (LOD)). Analytical instrumentation used: LC-MS-MS & GC-MS-MS; samples analyzed according to SOPs PESTMYCO-LC-INST-004 and PEST-GC-INST-003.



Infinite Chemical Analysis Labs 8312 Miramar Mall San Diego, CA (858) 623-2740 www.infiniteCAL.com Lic# C8-0000047-LIC

Josh Swider

All Rights Reserved coa.support@confidentlims.com (866) 506-5866 Lab Director, Managing Partner www.confidentlims.com 06/28/2024



Confident LIMS



Certificate of Analysis

QA SAMPLE - INFORMATIONAL ONLY

1 of 3

ICAL ID: 20240625-018 Sample: CA240625-003-010 Urb 100mg D8/D9 Spiked Kiwi Strain: Urb 100mg D8/D9 Spiked Kiwi Category: Ingestible Type: Other Urb Lic. # 5511 95th Ave, Kenosha, WI, 53144 Kenosha, WI 53144

Lic.#

Batch#: 0624245K Batch Size Collected: Total Batch Size: Collected: 06/28/2024; Received: 06/28/2024 Completed: 06/28/2024

Moisture NT Water Activity NT	Δ9-THC NT		NT	Total Cannabinoids NT	Sum of Cannabinoids NT	Total Terpenes NT
Summary	SOP Used	Date Tested				

Batch **Pass** RS-PREP-001 06/26/2024 **Residual Solvents Pass** MICRO-PREP-001 06/27/2024 06/25/2024 Microbials Pass PESTMYCO-LC-PREP-001 Pass Mycotoxins Heavy Metals HM-PREP-001 PESTMYCO-LC-PREP-001/ **Pass** Pesticides 06/25/2024 **Pass** PEST-GC-PREP-001





Scan to see results

Cannabinoid Profile

Total THC=THCa * 0.877 + d9-THC + d8-THC; Total CBD = CBDa * 0.877 + CBD. Total Cannabinoids=(Acidic Cannabinoids)*0.877+Non-acidic Cannabinoids; Sum of Cannabinoids=Acidic Cannabinoids+Non-acidic Cannabinoids. LOD= Limit of Detection, LOQ= Limit of Quantitation, ND= Not Detected, NR= Not Reported. Potency is reported on a dry weight basis. Instrumentation and analysis SOPs used: Cannabinoids:UHPLC-DAD(POT-INST-005), Moisture:Moisture Analyzer (MOISTURE-001), Water Activity: Water Activity Meter (WA-INST-002), Foreign Material:Microscope (FOREIGN-001). Density measured at 19-24 °C, Water Activity measured at 0-90% RH. All QA submitted by the client, All CA State Compliance sampled using SAMPL-SOP-001.

Terpene Profile

 Analyte
 LOQ (mg/g)
 LOD (mg/g)
 M mg/g
 Analyte
 LOQ (mg/g)
 LOD (mg/g)
 % mg/g

NR= Not Reported (no analysis was performed), ND= Not Detected (the concentration is less then the Limit of Detection (LOD)). Analytical instrumentation used: HS-GC-MS; samples analyzed according to SOP TERP-INST-003.

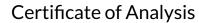


Infinite Chemical Analysis Labs 8312 Miramar Mall San Diego, CA (858) 623-2740 www.infiniteCAL.com Lic# C8-000047-LIC

Josh M Swider
Josh Swider

Josh Swider Lab Director, Managing Partner 06/28/2024 Confident LIMS
All Rights Reserved
coa.support@confidentlims.com
(866) 506-5866





ICAL ID: 20240625-018 Sample: CA240625-003-010 Urb 100mg D8/D9 Spiked Kiwi Strain: Urb 100mg D8/D9 Spiked Kiwi Category: Ingestible Type: Other

Lic.# 5511 95th Ave, Kenosha, WI, 53144 Kenosha, WI 53144

Lic.#

Batch#: 062424SK Batch Size Collected: Total Batch Size: Collected: 06/28/2024; Received: 06/28/2024 Completed: 06/28/2024

Residual Solvent Analysis

Category 1	LOQ LOD I	Limit	Status	Category 2		LOQ	LOD	Limit	Status	Category 2		LOQ	LOD	Limit	Status
	µg/g µg/g µg/g	μg/g			μg/g	μg/g	μg/g	µg/g			μg/g	μg/g	μg/g	μg/g	
1,2-Dichloro-Ethane	ND 0.264 0.088	1	Pass	Acetone	ND	51.246	0.716	5000	Pass	n-Hexane	ND	0.281	0.027	290	Pass
Benzene	ND 0.052 0.017	1	Pass	Acetonitrile	ND	0.42	0.14	410	Pass	Isopropanol	ND	2.86	0.614	5000	Pass
Chloroform	ND 0.076 0.025	1	Pass	Butane	<loq< th=""><th>4.849</th><th>0.748</th><th>5000</th><th>Pass</th><th>Methanol</th><th>ND</th><th>2.602</th><th>0.867</th><th>3000</th><th>Pass</th></loq<>	4.849	0.748	5000	Pass	Methanol	ND	2.602	0.867	3000	Pass
Ethylene Oxide	ND 0.579 0.179	1	Pass	Ethanol	ND	7.575	2.525	5000	Pass	Pentane	ND	5.075	1.692	5000	Pass
Methylene-Chloride	ND 0.729 0.08	1	Pass	Ethyl-Acetate	ND	2.288	0.175	5000	Pass	Propane	ND	9.709	3.236	5000	Pass
Trichloroethene	ND 0.145 0.028	1	Pass	Ethyl-Ether	ND	2.869	0.389	5000	Pass	Toluene	ND	0.864	0.067	890	Pass
-				Heptane	ND	2.859	0.496	5000	Pass	Xylenes	ND	2.572	0.326	2170	Pass

NR= Not Reported (no analysis was performed), ND= Not Detected (the concentration is less then the Limit of Detection (LOD)). Analytical instrumentation used: HS-GC-MS; samples analyzed according to SOP RS-

Heavy Metal Screening

		LOQ	LOD	Limit	Status
	μg/g	µg/g	μg/g	μg/g	
Arsenic	ND	0.009	0.003	1.5	Pass
Cadmium	ND	0.002	0.001	0.5	Pass
Lead	0.008	0.004	0.001	0.5	Pass
Mercury	ND	0.014	0.005	1.5	Pass

 $NR = Not \ Reported \ (no \ analysis \ was \ performed), \ ND = Not \ Detected \ (the \ concentration \ is less \ then \ the \ Limit \ of \ Detection \ (LOD)). \ Analytical \ instrumentation \ used: \ ICP-MS; \ samples \ analyzed \ according \ to \ SOP \ HM-limit \ of \ Detection \ (LOD)).$

Microbiological Screening

	Limit	Result	Status
	CFU/g	CFU/g	
Aspergillus flavus		NR	NT
Aspergillus fumigatus		NR	NT
Aspergillus niger		NR	NT
Aspergillus terreus		NR	NT
STEC		Not Detected	Pass
Salmonella SPP		Not Detected	Pass

ND=Not Detected. Analytical instrumentation used:qPCR; samples analyzed according to SOP MICRO-INST-001.



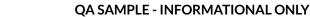
Infinite Chemical Analysis Labs 8312 Miramar Mall San Diego, CA (858) 623-2740 www.infiniteCAL.com Lic# C8-0000047-LIC

Josh Swider

Lab Director, Managing Partner 06/28/2024

Confident LIMS All Rights Reserved coa.support@confidentlims.com (866) 506-5866 www.confidentlims.com





3 of 3

Status

Tested

Tested

Tested

Tested

Pass Pass



Thiacloprid

Certificate of Analysis

ND

0.042

ICAL ID: 20240625-018 Sample: CA240625-003-010 Urb 100mg D8/D9 Spiked Kiwi Strain: Urb 100mg D8/D9 Spiked Kiwi Category: Ingestible Type: Other

Lic. # 5511 95th Ave, Kenosha, WI, 53144 Kenosha, WI 53144

Lic.#

Batch#: 0624245K Batch Size Collected: Total Batch Size: Collected: 06/28/2024; Received: 06/28/2024 Completed: 06/28/2024

µg/kg

2.6

2.04

2.97

1.89

3.87

μg/kg 7.88

6.18

8.99

5.72

11.72

Limit

µg/kg

Chemical Residue Screening

Category 1		LOQ	LOD	Status	Mycotoxins	
	µg/g	µg/g	µg/g	<u>.</u>		μg/kg
Aldicarb	ND	0.065	0.022	Pass	B1	ND
Carbofuran	ND	0.030	0.009	Pass	B2	ND
Chlordane	ND	0.075	0.025	Pass	G1	ND
Chlorfenapyr	ND	0.075	0.025	Pass	G2	ND
Chlorpyrifos	ND	0.053	0.018	Pass	Ochratoxin A	ND
Coumaphos	ND	0.056	0.018	Pass	Total Aflatoxins	ND
Daminozide	ND	0.079	0.026	Pass		
Dichlorvos	ND	0.067	0.022	Pass		
Dimethoate	ND	0.036	0.012	Pass		
Ethoprophos	ND	0.053	0.017	Pass		
Etofenprox	ND	0.030	0.008	Pass		
Fenoxycarb	ND	0.043	0.014	Pass		
Fipronil	ND	0.045	0.015	Pass		
Imazalil	ND	0.047	0.016	Pass		
Methiocarb	ND	0.047	0.016	Pass		
Mevinphos	ND	0.042	0.014	Pass		
Paclobutrazol	ND	0.040	0.013	Pass		
Parathion Methyl	ND	0.024	0.008	Pass		
Propoxur	ND	0.047	0.016	Pass		
Spiroxamine	ND	0.032	0.011	Pass		

0.014

Category 2		LOQ	LOD	Limit	Status	Category 2		LOQ	LOD	Limit	Status
	μg/g	μg/g	µg/g	μg/g			μg/g	μg/g	μg/g	µg/g	
Abamectin	ND	0.030	0.010	0.3	Pass	Kresoxim Methyl	ND	0.038	0.012	1	Pass
Acephate	ND	0.050	0.016	5	Pass	Malathion	ND	0.035	0.012	5	Pass
Acequinocyl	ND	0.059	0.019	4	Pass	Metalaxyl	ND	0.031	0.010	15	Pass
Acetamiprid	ND	0.044	0.015	5	Pass	Methomyl	ND	0.048	0.016	0.1	Pass
Azoxystrobin	ND	0.029	0.010	40	Pass	Myclobutanil	ND	0.055	0.018	9	Pass
Bifenazate	ND	0.035	0.012	5	Pass	Naled	ND	0.051	0.017	0.5	Pass
Bifenthrin	ND	0.040	0.013	0.5	Pass	Oxamyl	ND	0.046	0.015	0.3	Pass
Boscalid	ND	0.060	0.020	10	Pass	Pentachloronitrobenzene	ND	0.054	0.018	0.2	Pass
Captan	ND	0.358	0.120	5	Pass	Permethrin	ND	0.030	0.008	20	Pass
Carbaryl	ND	0.049	0.016	0.5	Pass	Phosmet	ND	0.038	0.012	0.2	Pass
Chlorantraniliprole	ND	0.063	0.021	40	Pass	Piperonyl Butoxide	ND	0.030	0.008	8	Pass
Clofentezine	ND	0.039	0.013	0.5	Pass	Prallethrin	ND	0.068	0.023	0.4	Pass
Cyfluthrin	ND	0.056	0.019	1	Pass	Propiconazole	ND	0.059	0.019	20	Pass
Cypermethrin	ND	0.044	0.015	1	Pass	Pyrethrins	ND	0.030	0.004	1	Pass
Diazinon	ND	0.030	0.006	0.2	Pass	Pyridaben	ND	0.035	0.012	3	Pass
Dimethomorph	ND	0.042	0.014	20	Pass	Spinetoram	ND	0.030	0.006	3	Pass
Etoxazole	ND	0.030	0.008	1.5	Pass	Spinosad	ND	0.030	0.004	3	Pass
Fenhexamid	ND	0.039	0.013	10	Pass	Spiromesifen	ND	0.042	0.014	12	Pass
Fenpyroximate	ND	0.030	0.010	2	Pass	Spirotetramat	ND	0.041	0.013	13	Pass
Flonicamid	ND	0.081	0.027	2	Pass	Tebuconazole	ND	0.044	0.014	2	Pass
Fludioxonil	ND	0.046	0.015	30	Pass	Thiamethoxam	ND	0.055	0.018	4.5	Pass
Hexythiazox	ND	0.078	0.026	2	Pass	Trifloxystrobin	ND	0.031	0.010	30	Pass
Imidacloprid	ND	0.071	0.023	3	Pass		•		•	•	

Pass

Other Analyte(s):

NR= Not Reported (no analysis was performed), ND= Not Detected (the concentration is less then the Limit of Detection (LOD)). Analytical instrumentation used: LC-MS-MS & GC-MS-MS; samples analyzed according to SOPs PESTMYCO-LC-INST-004 and PEST-GC-INST-003.



Infinite Chemical Analysis Labs 8312 Miramar Mall San Diego, CA (858) 623-2740 www.infiniteCAL.com Lic# C8-0000047-LIC

Josh Swider

Josh Swider Lab Director, Managing Partner 06/28/2024 Confident LIMS All Rights Reserved coa.support@confidentlims.com (866) 506-5866 www.confidentlims.com



1 of 1

+1-833-KCA-LABS https://kcalabs.com KDA Lic.# P_0058

Urb 100mg D8/D9 Spiked Kiwi

Sample ID: SA-240625-42982

Batch: 062424SK

Type: Finished Product - Ingestible

Matrix: Edible - Gummy Unit Mass (g): 5.25582 Received: 06/25/2024 Completed: 06/28/2024 Client Lifted Made 5511 95th Ave Kenosha, WI 53144

USA



Summary

TestCannabinoids

Date Tested 06/28/2024

Status Tested

0.180 % Total Δ9-THC

1.54 % Δ8-THC **1.85** % Total Cannabinoids

Not TestedMoisture Content

Not TestedForeign Matter

Yes

Internal Standard Normalization

Cannabinoids by HPLC-PDA and GC-MS/MS

Analyte	LOD (%)	LOQ (%)	Result (%)	Result (mg/unit)
CBC	0.00095	0.00284	<loq< td=""><td><loq< td=""></loq<></td></loq<>	<loq< td=""></loq<>
CBCA	0.00181	0.00543	ND	ND
CBCV	0.0006	0.0018	ND	ND
CBD	0.00081	0.00242	0.0337	1.77
CBDA	0.00043	0.0013	ND	ND
CBDV	0.00061	0.00182	ND	ND
CBDVA	0.00021	0.00063	ND	ND
CBG	0.00057	0.00172	0.00320	0.168
CBGA	0.00049	0,00147	ND	ND
CBL	0.00112	0.00335	ND	ND
CBLA	0.00124	0.00371	ND	ND
CBN	0.00056	0.00169	<loq< td=""><td><loq< td=""></loq<></td></loq<>	<loq< td=""></loq<>
CBNA	0.0006	0.00181	ND	ND
CBT	0.0018	0.0054	<loq< td=""><td><loq< td=""></loq<></td></loq<>	<loq< td=""></loq<>
∆4,8-iso-THC	0.00067	0.002	0.0749	3.94
∆8-iso-THC	0.00067	0.002	0.0156	0.820
∆8-THC	0.00104	0.00312	1.54	80.9
∆8-THCV	0.00067	0.002	0.00340	0.179
Δ9-THC	0.00076	0.00227	0.180	9.49
Δ9-THCA	0.00084	0.00251	ND	ND
Δ9-THCV	0.00069	0.00206	ND	ND
Δ9-THCVA	0.00062	0.00186	ND	ND
exo-THC	0.00067	0.002	ND	ND
Total Δ9-THC			0.180	9.49
Total			1.85	97.2

ND = Not Detected; NT = Not Tested; LOD = Limit of Detection; LOQ = Limit of Quantitation; RL = Reporting Limit; \(\Delta = Delta; \) Total \(\Delta \) 9-THC = \(\Delta \)-THC + \(\Delta \)-THC; Total \(\Delta \) D= CBDA * 0.877 + \(\Delta \)-THC (BD);


Generated By: Ryan Bellone CCO

Date: 06/28/2024

Tested By: Scott Caudill Laboratory Manager Date: 06/28/2024









This product or substance has been tested by KCA Laboratories using validated testing methodologies and an ISO/IEC 170252017 accredited quality system. Values reported relate only to the product or substance tested. The reported result is based on a sample weight. Unless otherwise stated, results of tests performed on all quality control samples met criteria for acceptance established by KCA Laboratories. KCA Laboratories makes no claims as to the efficacy, safety or other risks associated with any detected or non-detected amounts of any substances reported herein. This Certificate of Analysis shall not be reproduced except in full, without the written approval of KCA Laboratories KCA Laboratories and provide measurement uncertainty upon request.